

PARTY TENT SEMI PRO

7x7 - 2,3M

DANCOVER

Safety Advice

Attention

In some countries approval is needed to set up a marquee/tent larger than 75 m2. It is your responsibility to comply with local rules and regulations and to ensure that the marquee/tent is assembled correctly.

 (\mathbf{R})

In case of bad weather conditions, it is your responsibility to ensure the marquee/tent is safely secured and that the marquee/tent does not cause damage to others.

Do not use open fire, welding equipment or other sources which can ignite, inside or close to the tent.

The marquee/tent must be safely secured. We recommend you secure your marquee/tent with straps and pegs as soon as it is assembled.

Make sure to check if the marquee/tent is covered by your home contents insurance.

Marquees/tents must be evacuated under extreme weather conditions.

In the event of snow always remove snow from the roof of the marquee/tent regularly to prevent snow from building on the roof as heavy snow can cause the marquee/tent to collapse.

In the event of rain there is a risk of rain puddles building up on top of the roof of the marquee/tent. Heavy rain puddles can cause the roof to collapse. It is your responsibility to ensure rain puddles do not build up. As a precaution, make sure the roof of the marquee/tent is stretched out properly and adequately over the side frames of the marquee/tent and remove rain water regularly.

Do not unpack or repack your marquee/tent in freezing temperatures. In case of temperatures below zero always unpack and repack your marquee/tent indoors to avoid the risk of cracking parts.

The marquee/tent must be totally dry before you repack and store it to avoid mildew.

Note: Marquees are intended for events and other arrangements and are as such only meant for short term temporary assembly and the following disassembly. Dancover warranty applies only to the normal use of the Product, normal wear and tear excepted, in accordance with written use instructions or manual. The warranty does not apply to damage caused by accident, abuse, misuse, or modification of the Product.

Warranty Information

Please visit dancovershop.com for information on warranty.

Please always check our website for the latest safety advice and manual.

Warning

1

The pipes are covered in oil. Before you set up your tent please remove the oil carefully to keep the cover clean.

2

Take note that the tent needs to be handle with care to avoid damages.

3

Do not force the frame as they may be damage in the process.

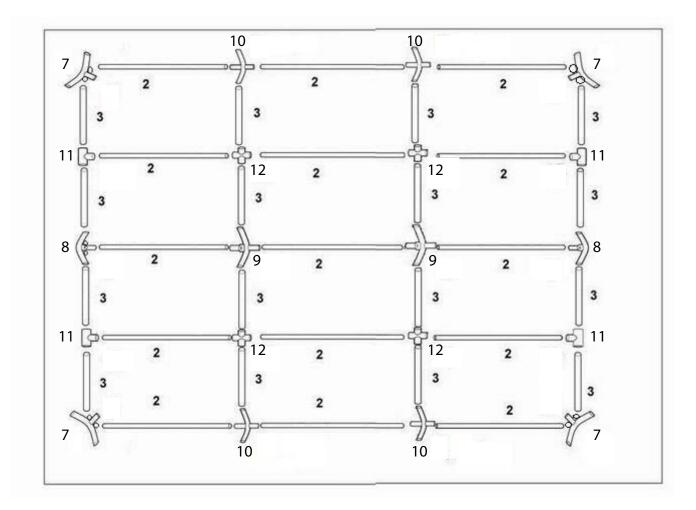
4

Tents are meant as temporary shelters and must be evacuated under extreme weather conditions.

Please select a suitable site for the tent to avoid damage to underground sprinkler systems, water, gas or electrical lines.

2188mm Ø50mm			2210mm Ø38mm		1700mm Ø50mm		1750mm		640mm		110°		140°	
0		0.0		<u>() o</u>		0		00		0_0		0-0-0		
1. 8PCS		2.	27PCS	3.	16PCS	4.	8PCS	5.	4PCS	7.	4PCS	8.	2PCS	
140°			110°						90°		90°			
9.	D. 2PCS		10	4PCS	11.	4PCS	12.	4PCS	13.	2PCS	14.	2PCS	15.	4PCS
			())-)				20		
16.	16. 4 pc			17.	4PCS		18.		4PCS		19.super peg	6pcs	20.spiral peg	4pcs
							5=0		M6x25mm		M6		M8x50mm	
21.middle pe	21.middle peg 8 pcs		22.small p	beg 36 PCS			24.Spanner	2PCS	25.Screw	16PCS	26.Wing nut	16pcs	27. Screw	54pcs
M8x60mm			9		\sim				S				Burger B	
29. Screw		48pcs	30.Nut	102pcs	31. L bung	ong geeball			33.Rope	4PCS			34.Roof	1 pcs
						· · · · ·								
35.Sidewall 6PCS		36. Endwall Large door			1PC	37.Endwall S	37.Endwall Small door		1PC					

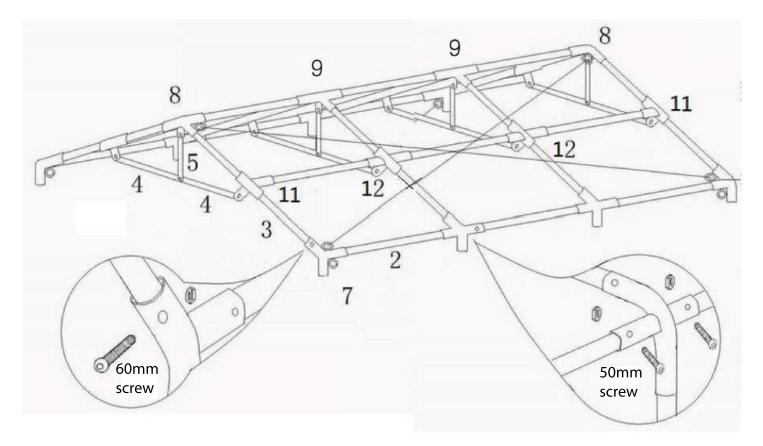
Select a flat surface for the tent. Unpack the boxes and check if all listed parts are included. Assemble the roof frame by mounting parts 7-12 on the pipes (Parts 2 and 3). Use the screws to firmly attach the parts.

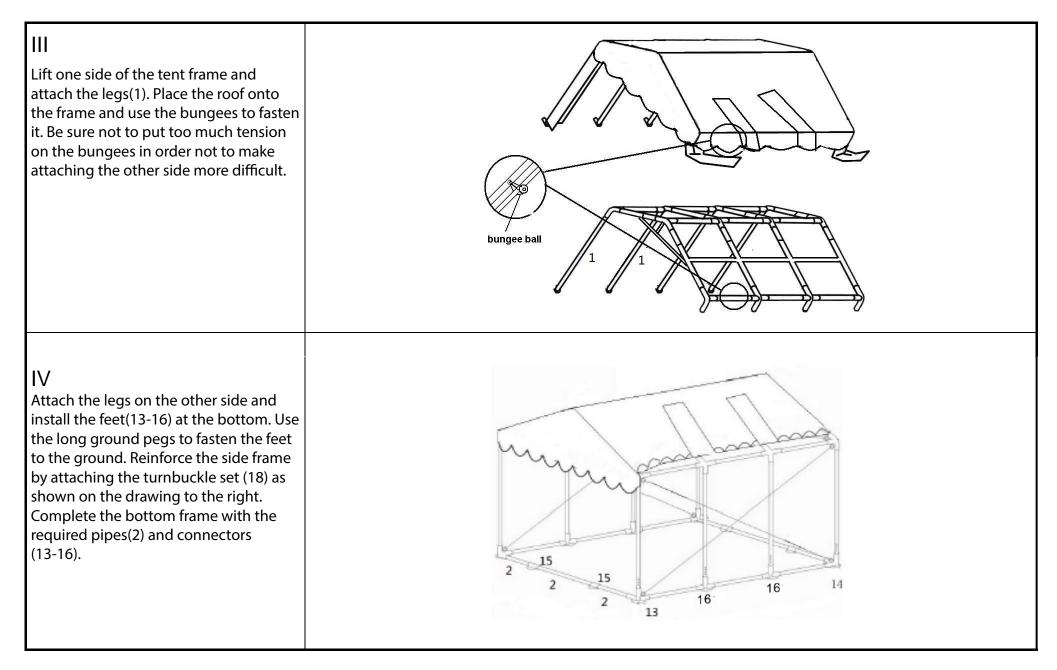


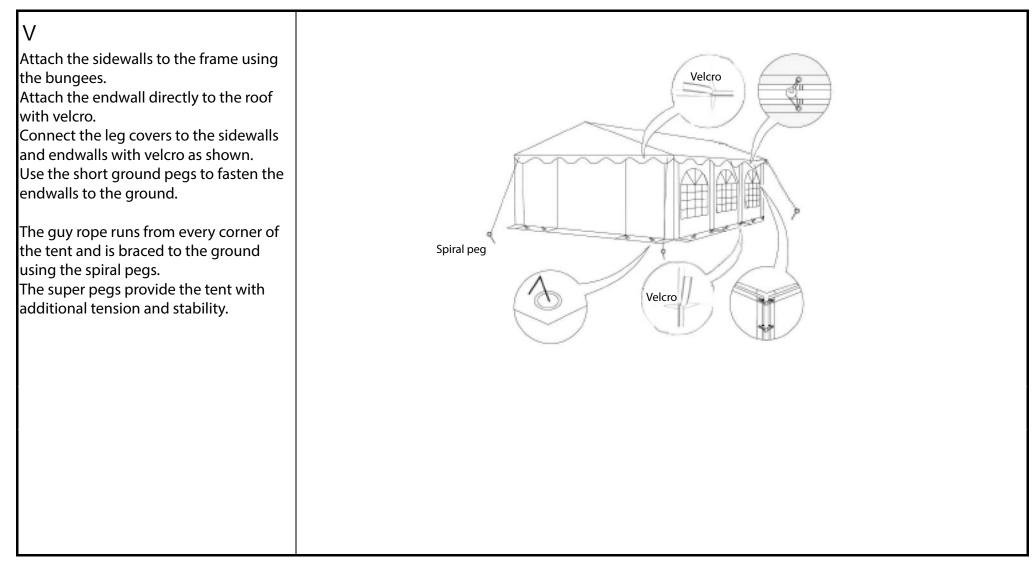
Attach the gable bars (part 4 and 5) using screws (25) and wing nuts (26). Strenghten the frame with the turnbuckle set (17).

Long screws are used in all connections between pipes Ø50mm and Ø54mm.

Short screws are used in all connections between pipes Ø42mm and Ø38mm.







DANCOVER[®]

Contact information

Head office:

Dancover A/S Nordre Strandvej 119 G 3150 Hellebæk Denmark For more information please visit: www.dancovershop.com

National contact

Denmark: 70 26 76 20 denmark@dancover.com

UK: 020 8099 7570 uk@dancover.com

Germany: 041 0266 7040 germany@dancover.com

France: 0975 181 800 france@dancover.com

Sweden: 040 233 262 sverige@dancover.com

Finland: 0 931 581 720 suomi@dancover.com

Poland: 22 300 8602 polska@dancover.com

Luxembourg: +49 041 0266 7040 luxembourg@dancover.com

Portugal: 308 800 899 portugal@dancover.com Spain: 911 436 828 espana@dancover.com

Italy: 02 479 21 198 italia@dancover.com

Switzerland: 0840 000125 schweiz@dancover.com

Austria: 0662 626935 austria@dancover.com

Norway: 231 00 690 norge@dancover.com

Nederland: 0 858 880 524 nederland@dancover.com

Ireland: 0 151 33 003 ireland@dancover.com

Belgium: 0 28 08 08 09 belgique@dancover.com